Taking Climate Action Survey

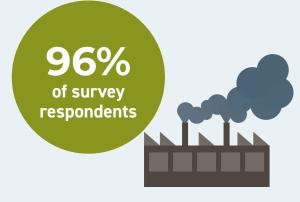
What You Told Us 26 October – 20 December 2020

Who we heard from



The data in these Key Findings relate to the phone survey results (unless otherwise specified)

What we heard



said that climate change is due to some level of human cause

 18.5%

 Entirely human activity

 39%

 Mainly human activity

 35%

 Partly human, partly natural

 3.5%

 Mainly due to natural processes

 1.3%

 Entirely due to natural processes

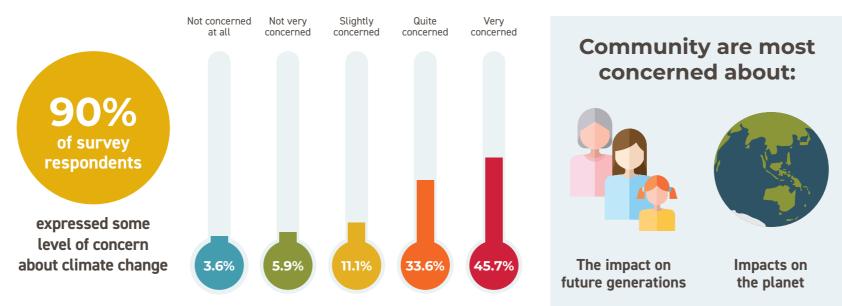
 0.3%

 There is no such thing as climate change

2.8%

Don't know/can't say

Level of concern about climate change



Remaining % – Can't say

The six effects of climate change that the community are most concerned about are:



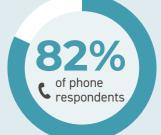


Do you believe you have been impacted by climate change?



Bushfire, changes in weather patterns, extreme weather, impacts on the environment / wildlife, physical and/or mental health.

Council Considerations



think Council should consider climate change in their decisions

28% as the primary consideration54% as a consideration



think Council should consider climate change in their decisions

38% as the primary consideration43% as a consideration

Taking Climate Action Survey

26 October – What You Told Us 20 December 2020

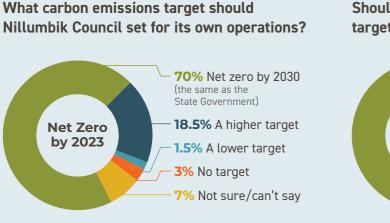
High priority

Neutral to somewhat priority

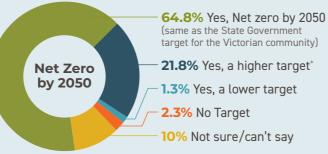
28%

7% Low priority

Carbon Emission Targets



Should Council set a carbon neutral target for the Nillumbik Community?

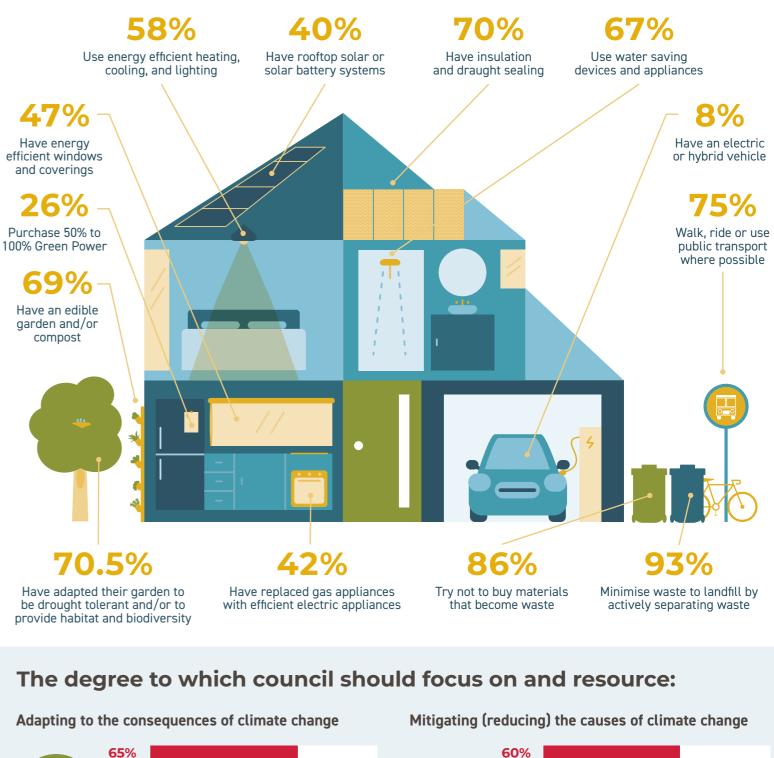


*More likely to be preferred by urban respondents, younger respondents (aged 18 - 34 yrs) and females

Top ten climate change priorities for Council to focus on



What the Nillumbik community is already doing or planning to do in the next two years







	60%
	High priority
	29%
	Neutral to somewhat priority
)	11%
	Low priority